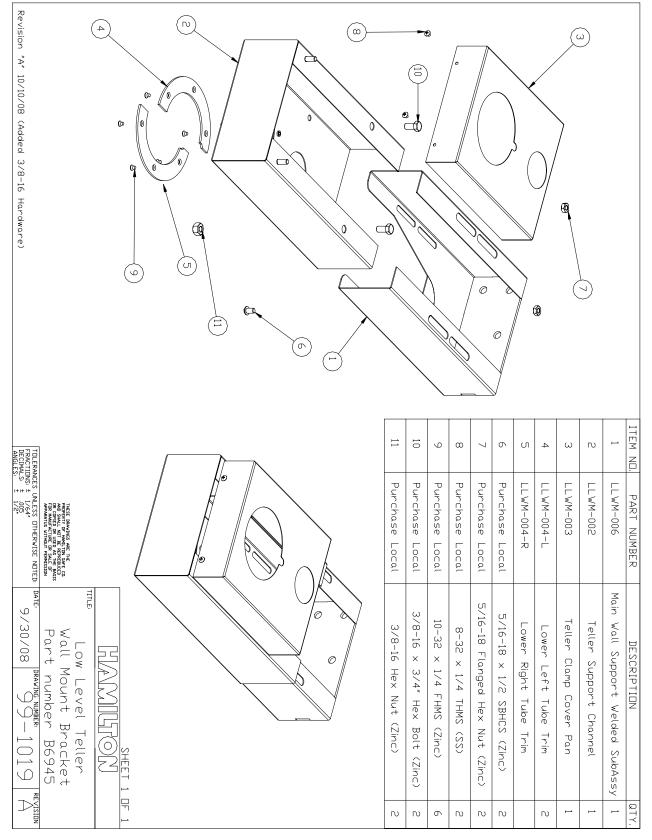
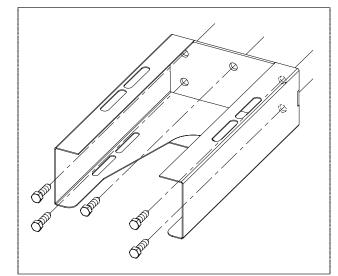
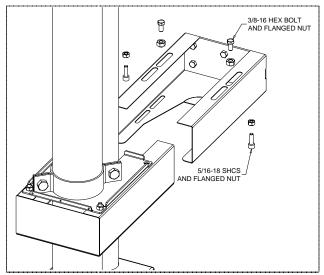


 $\mathsf{Model}\,B6945$ 

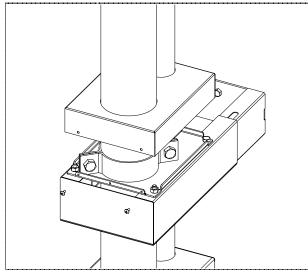




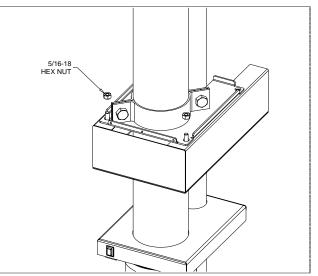
Step#1 Using Lag Bolts or Anchors, attach Main Support Channel to Wall in Desired Location.



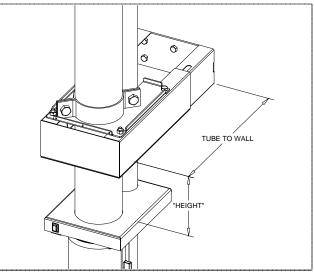
Step#3 Attach Teller Support Channel to Main Support Channel with supplied 3/8 and 5/16 hardware.



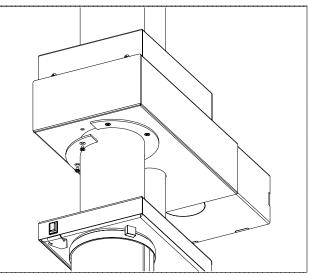
Step#5 Install Teller Clamp Cover Pan with 8-32 Truss Head Screws Provided.



Step#2 Bolt Teller Clamp Assembly to the Teller Support Chanel with Two Supplied 5/16-18 Hex Nuts.



**Step#4** Adjust Distance from Wall and Height of Teller. Tighten all bolts on Bracket and Tube Clamp.



**Step#6** Attach Lower Tube Trim with Six 8-32 Flat Heads.

