

END ELEVATION

3′-4″	3′-4″	3′-4 ″	3′-2″	3′-4″-	_
 FCE3.4DR-H	'S ING		OPTIONAL (ENT PANEL ID HOOK UP HVAC	8'-	6

SIDE FLEVATION

REVISION 4 REVISION 3 REVISION 2 REVISION 1

HAMILTON SAFE

EXAMPLE VAULT DRAWING CLASS M - 6 SIDED

CLASS : M HEAVY WEIGHT 3" THK. PANELS

SIDES: 6

DOOR SWING : RIGHT (2,500 LBS.) SHOWN ESTIMATED WEIGHT OF PANELS : 30,726 LBS.

DEALER :

DATE : 1-5-16

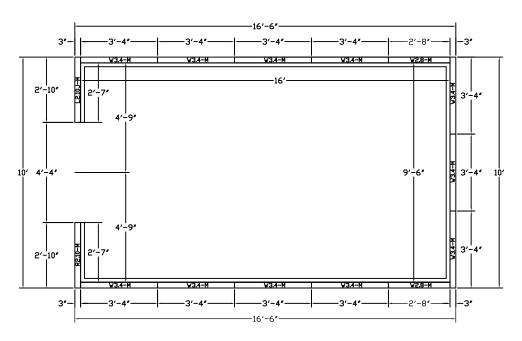
ORDER NUMBER :

DRAWING NUMBER : 16-002

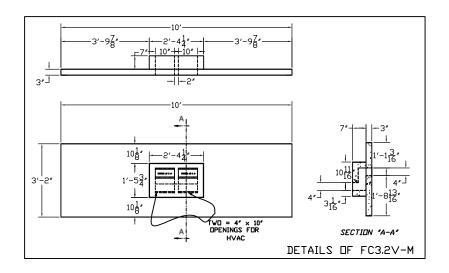
SHEET NUMBER : 10f6

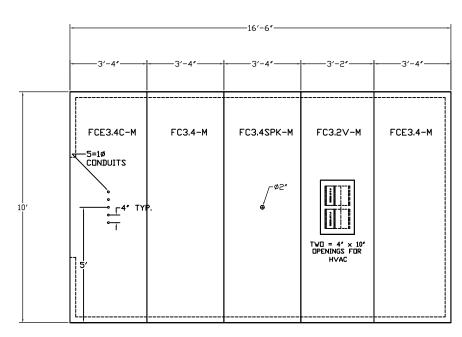
NOTES:

1. Recommended for proper installation, allow 12" of clearance around perimeter vault. 2. Allowance for growth of approximately 1" per 15'-0" of vault should be considered. 3. For a 6-Sided application 3/8" plywood underlayment is recommended. (Material & labor by general contractor)



PLAN - VAULT PANELS LAYOUT





PLAN - SHOWING CEILING PANELS

REVISION 4	
REVISION 3	
REVISION 2	
REVISION 1	

HAMILTON SAFE

EXAMPLE VAULT DRAWING CLASS M - 6 SIDED

CLASS : M HEAVY WEIGHT 3" THK. PANELS

SIDES: 6

DOOR SWING : RIGHT (2,500 LBS.) SHOWN ESTIMATED WEIGHT OF PANELS : 30,726 LBS.

DEALER :

DATE : 1-5-16

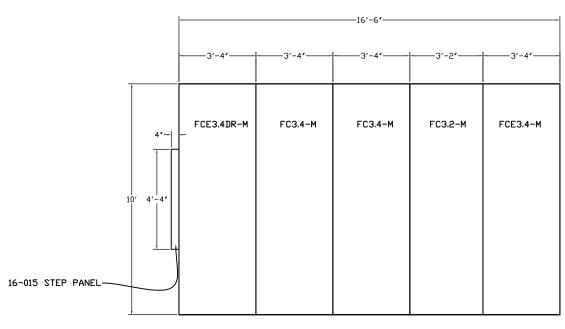
ORDER NUMBER :

DRAWING NUMBER : 16-002

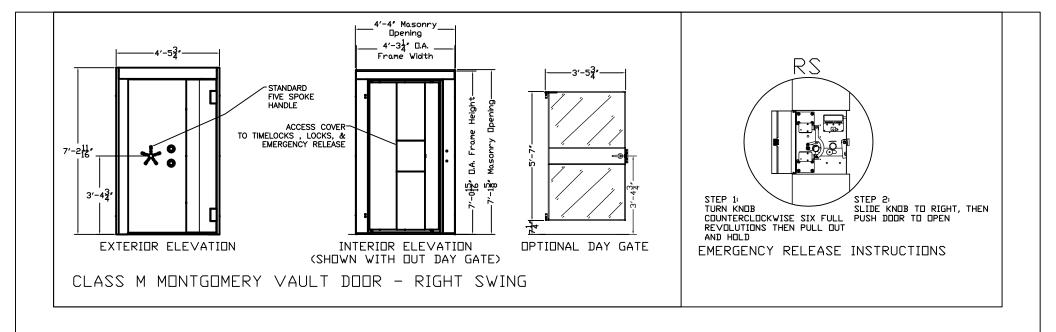
SHEET NUMBER : 20f6

NOTES:

12. Recommended for proper installation, allow 12" of clearance around perimeter vault.
2. Allowance for growth of approximately 1" per 15'-0" of vault should be considered.
3. For a 6-Sided application 3/8" plywood underlayment is recommended.
(Material & labor by general contractor)



PLAN - SHOWING CEILING PANELS



REVISION 4	
RE√ISION 3	
RE∧ISION 5	
REVISION 1	

HAMILTON SAFE

EXAMPLE VAULT DRAWING CLASS M - 6 SIDED

CLASS : M HEAVY WEIGHT 3" THK. PANELS

SIDES: 6

DOOR SWING : RIGHT (2,500 LBS.) SHOWN

ESTIMATED WEIGHT OF PANELS: 30,726 LBS.

DEALER :

DATE : 1-5-16

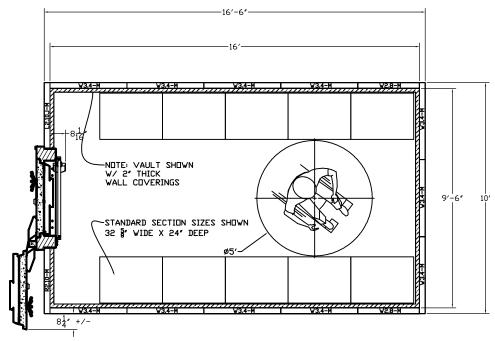
ORDER NUMBER :

DRAWING NUMBER: 16-002

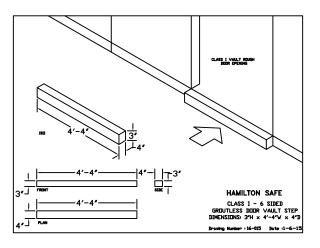
SHEET NUMBER : 30f6

NOTES:

1. Recommended for proper installation, allow 12" of clearance around perimeter vault.
2. Allowance for growth of approximately 1" per 15'-0" of vault should be considered.
3. For a 6-Sided application 3/8" plywood underlayment is recommended.
(Material & labor by general contractor)



PLAN - SHOWING DOOR SWING



REVISION 4	
REVISION 3	
REVISION 2	
REVISION 1	

HAMILTON SAFE

EXAMPLE VAULT DRAWING CLASS M - 6 SIDED

CLASS : M HEAVY WEIGHT 3" THK. PANELS

SIDES: 6

DOOR SWING : RIGHT (2,500 LBS.) SHOWN ESTIMATED WEIGHT OF PANELS : 30,726 LBS.

DEALER :

DATE : 1-5-16

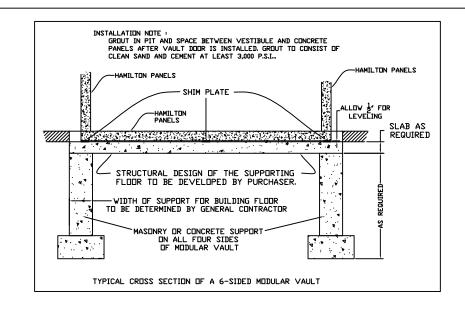
ORDER NUMBER :

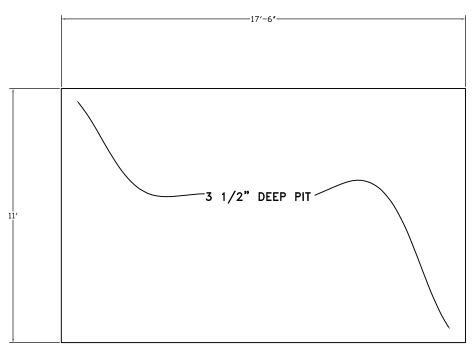
DRAWING NUMBER : 16-002

SHEET NUMBER: 40f6

NOTES:

1. Recommended for proper installation, allow 12° of clearance around perimeter vault. 2. Allowance for growth of approximately 1° per 15′-0° of vault should be considered. 3. For a 6-Sided application 3/8° plywood underlayment is recommended. (Material & labor by general contractor)





PLAN - PIT LAYOUT (BY OTHERS)

NOTES:

- 1. PANELS ARE CONSTRUCTED OF HIGH STRENGTH FIBROUS CONCRETE REINFORCED WITH REBAR. FLAT SIDED JOINTS FOR ADDED STRENGTH. WELD PADS CAST INTO ALL FOUR CORNERS ON INTERIOR OF PANEL.
- 2. WELD RECOMMENDATIONS ARE ON PAGE 6, IN SOME AREAS DIFFERENT WELDING REQUIREMENTS MAY BE REQUIRED.
- 3. ALL ELECTRIC / UTILITY CONNECTIONS (BY OTHERS).
- 4. ALL STRUCTURAL DESIGN OF THE SUPPORTING FLOOR TO BE DEVELOPED BY STRUCTURAL ENGINEER AT PURCHASERS' EXPENSE.
- 5. SEISMIC CALCULATIONS (BY OTHERS), IF REQUIRED.
- 6. PANELS ARE SHIPPED ON A FLATBED TRUCK. LIFTING INSERTS IN EACH END OF PANEL FACILITATES LIFTING AND INSTALLATION. PROPER LIFTING HOIST RING INFORMATION ABOVE.
- 7. WALL COVERINGS (BY OTHERS)
- 8. FOR PROPER INSTALLATION, ALLOW 12" OF CLEARANCE AROUND PERIMETER OF VAULT.

- 9. ALLOWANCE FOR GROWTH OF APPROXIMATELY 1" PER 15'-0" OF VAULT SHOULD BE CONSIDERED.
- 10. FOR A SIX SIDED APPLICATION 3/8" PLYWOOD UNDERLAYMENT IS RECOMMENDED (MATERIAL & LABOR BY GENERAL CONTRACTOR) 11. PANELS ARE NON-LOAD BEARING AND ARE NOT ENGINEERED TO SUPPORT THE BUILDING STRUCTURE, HEATING/COOLING UNITS, SIX SIDED FLOORS CANNOT FREE SPAN, ETC.
- MONTGOMERY SERIES HAS AN OPTIONAL ELECTRIC POWERED VENTILATOR, ADAPTER PLUG WITH 25FT CORD EXTENDS OUT THE TOP OF VAULT DOOR TRIM. (BY OTHERS) PROVIDE 110V SERVICE / 24HR. SERVICE DUPLEX OUTLET. 110V / 60HZ / 2AMP.
- 13. IT IS THE RESPONSIBILITY OF THE OWNER/ARCHITECT/GENERAL CONTRACTOR TO ENSURE THAT ALL LOCAL, STATE, & FEDERAL ADA REGULATIONS ARE IN COMPLIANCE.
- 14. VAULT DOOR FLOOR PLATE IS 5/8" THICK, IT IS THE RESPONSIBILITY OF THE GENERAL CONTRACTOR TO FLOAT THE FLOOR TO THE TOP OF THE DOOR PLATE FOR A SMOOTH TRANSITION. A RAMPED TRANSITION PLATE IS AVAILABLE AS AN OPTION IF THIS CAN NOT BE COMPLETED

REVISION 4 REVISION 3 REVISION 2 REVISION 1 HAMILTON SAFE

EXAMPLE VAULT DRAWING CLASS M - 6 SIDED

CLASS : M HEAVY WEIGHT 3" THK, PANELS SIDES: 6

DOOR SWING : RIGHT (2,500 LBS.) SHOWN ESTIMATED WEIGHT OF PANELS: 30,726 LBS. DEALER:

DATE : 1-5-16 **DRDER NUMBER:**

DRAWING NUMBER : 16-002

SHEET NUMBER : 50f6

NOTES:

1. Recommended for proper installation, allow 12' of clearance around perimeter vault. 2. Allowance for growth of approximately 1' per 15'-0' of vault should be considered. 3. For a 6-Sided application 3/8" plywood underlayment is recommended. (Material & labor by general contractor)

NOTE: PANELS HAVE LIFTING INSERTS CAST INTO EACH END PART # 15-074: 3/4"-10 THREAD HOIST RING (1 1/2" LONG GR8 BOLT) TO BE RATED FOR 5,000 LBS. LIVE LOAD FOLLOW DIRECTIONS STRAPPED TO HOIST RING INSTALLATION TORQUE 100-FT-LB

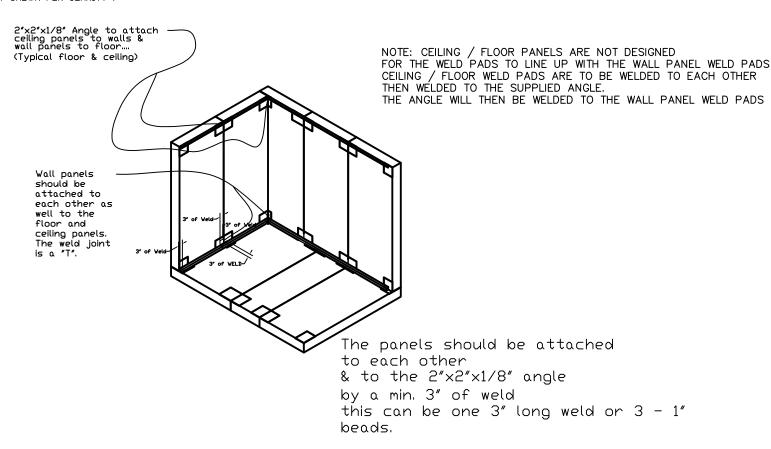
NOTE: VAULT DOOR HAS A INSERT CAST INTO TOP PART # 15-075: 3/4"-10 THREAD HOIST RING (8" LONG GR7 BOLT) TO BE RATED FOR 5,000 LBS. LIVE LOAD FOLLOW DIRECTIONS STRAPPED TO HOIST RING INSTALLATION TORQUE 100-FT-LB



HDIST RING FOR PANELS (PICTURED)

CLASS M - ERECTION / WELDING SPECIFICATIONS USING ANGLE

CUT-AWAY VIEW OF A TYPICAL CORNER (CEILING NOT SHOWN FOR CLARITY)



REVISION 4 REVISION 2 REVISION 2 REVISION 1 REVISION 1

EXAMPLE VAULT DRAWING CLASS M - 6 SIDED

CLASS: M HEAVY WEIGHT 3" THK. PANELS SIDES: 6

DOOR SWING : RIGHT (2,500 LBS.) SHOWN ESTIMATED WEIGHT OF PANELS : 30,726 LBS. DEALER :

DATE : 1-5-16

DRDER NUMBER : 16-002

SHEET NUMBER : 60f6

NOTES

1. Recommended for proper installation, allow
12' of clearance around perineter vault.
2. Allowance for growth of approximately I'
per 15'-0' of vault should be considered.
3. For a 6-Sided application 3/8' plywood
underlayment is recommended.
(Material & labor by general contractor)

VAULT PANEL ATTACHMENT

NOTE: U.L. DOES NOT SPECIFY HOW A VAULT IS TO BE ATTACHED THE ABOVE IS A SUGGESTION BASED ON A TYPICALLY INSTALLATION.
STRUCTURAL / SEISMIC CALCULATIONS MAY BE REQUIRED PER JOB SITE.
CALCULATIONS MUST BE DONE BY AN STRUCTURAL ENGINEER THAT IS LICENSED IN THE LOCATION OF THE INSTALLATION.

IN CERTAIN AREAS OF THE WORLD THE WELD OR ANGLE SPECS MY DIFFER THEN WHAT IS SHOWN IN A TYPICAL INSTALLATION

HAMILTON SAFE IS NOT RESPONSIBLE FOR THE COST OF OTHER ATTACHMENT ANGLES/MATERIALS OR COST OF ANY CALCULATIONS.